

### Governance Board Meeting

July 22, 2024





#### Welcome & Tour


Anna VonRueden



#### Tour Debrief

Anna | Board





#### PARTNERING to address YOUTH HOMELESSNESS

#### **Mission Moment**

James Lyght



#### Chairman's Report

Anna VonRueden



#### Approval of May Minutes

Minutes and Agenda Welcome - July Board Meeting □Tour & Debrief Mission Moment Chairman's Report Tour Operational Updates: >Operational/Building HOPE Update  $\succ$  Finance review Advancement Update > Open Business Adjourn





#### Executive Committee Update

- Attire for Board Members (See ED Update for link)
- Meeting Cadence
- ➤Toured potential facility



#### **Operations & Building Update**

LaChelle Williams | Steve Nash



# 6 Ullanner

#### **Operational Update**

- Board Communication -Portal
- ➢Operational Snapshot
- ► New Facility progress



Toured 8090 Rancher Road, Fridley – Issue with zoning; walked away

Continuing to explore locations

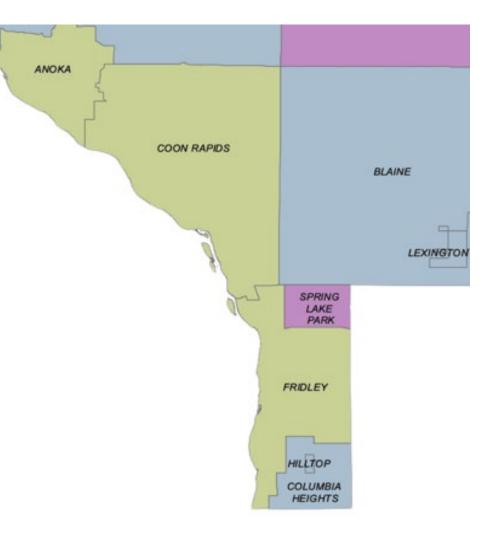
Engaged Anoka Commissioner, owner's rep building committee, Fridley city staff & Connexus Energy advocate in outreach

□Steps when location is determined:

Listening sessions

- City blessing and Planning Commission recommendation
- City Council approval

#### New Facility





Providing Pathways to End Youth Homelessness

#### **Financial Report**

Brooke Limanen | Don Phillips

#### Expenses By Category June 2024

9.8%

5.4%

84.8%



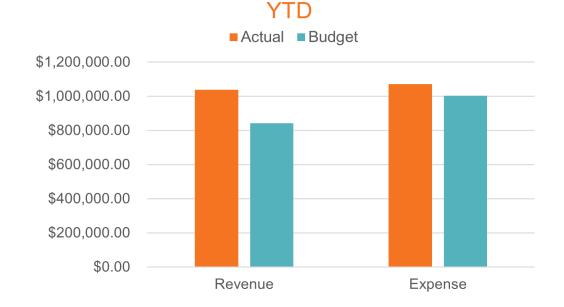
#### **Finance Snapshot**

June 2024

Program	84.8%	\$158,714
*Fundraising	9.8%	\$18,370
*Mgmt & Genl	5.4%	\$10,169

#### \* CORE MISSION SUPPORT

The growth and effectiveness of our work depends on having a sound infrastructure which amplifies our program's effectiveness.



Revenue & Expense - Actual vs Budget



In May, HOPE 4 Youth received a donation form the Lynn J Parott Estate of \$100,000.

This donation has been added to the building fund line of the financials and will transfer to the building campaign budget.





#### Advancement Snapshot

Nikki Kalvin | JJ Slag







#### June 2024 compared to 2023

- 42% increase in volunteer hours
- 142% increase in food donations
- 45% increase in donations drives
- 100% increase in speaking engagements
- 89% increase in donations





#### Advancement Progress

- Summer Kick-Off Challenge
- KARE 11
- Community Events
- Darkest Night 4K call to Action



Providing Pathways to End Youth Homelessness

## Open Business

All

# Thank You!

